# **SOLARIS TENSION**

**Electric Screens** 

# 

## **ADVANTAGES:**

- Small size white powder painted aluminum alloy case with color elements
- Perfect fat projection area due to the side tension system
- High perceived contrast ratio and picture brightness
- due to black berders surounding picture area • Easy to install
- "Invisible" installation brackets for wall or ceiling installation included
- More space for installation of other devices directly under the screen
- due to surface retracted at the front side of casing • Long life of the projection fabric secured with automatic stop for rolling and re-rolling
- Easy integration with external control systems
- 2 year warranty (door to door)
- Extended 5 year warranty for electric motor device
- Customized screen program capable
- Low noise (SILENT) electric motor

## **FEATURES:**

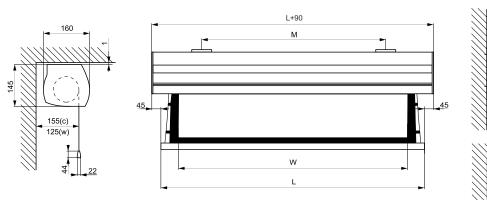
- Picture area width: 300cm
- 16:9 or 16:10 aspect ratios
- · Dedicated fabrics:
  - for home cinema: Matt Grey g=0,8, Matt White g=1,0, for presentation: Matt White g=1,0
- 85mm rolling tube diameter
- 730cm/min projection surface retracting speed
- Wire steering with the wall switch included
- Motor cable lead out from left side of casing

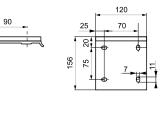
## **OPTIONAL ACCESSORIES:**

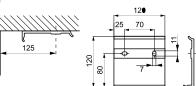
- IR-remote control system (ALFA-IR)
- Radio remote control systems (ALFA-RADIO, DELTA)
- Projector trigger control systems (ALFA-TRIGGER, ALFA TRIGGER WIRELESS, BETA)
- RAL palette powder painting
- Key locked wall switch
- Black border BT (16:9 and 16:10 aspect ratio)
- Screen casing softened with damping material (SUPER SILENT)



WALL SWITCH BASIC EQUIPMENT:







Aspect ratio	Dimensions		Border		Bottom bar widht		lmage diagonal	Brackets distance	Weight	Transport box
	Picture Width W [cm]	Viewable area BB, BT w x h [cm]	BB type	BT type	BB type L[cm]	BT type L[cm]	BB, BT [inch]	M [cm]	[kg]	[cm]
16:9	300	300 x 169	+	+	333,5	337,4	136	180 - 330	75,00	401 x 19 x 23
16:10	300	300 x 188	+	+	334,5	338,4	135	180 - 330	65,00	351 x 19 x 23